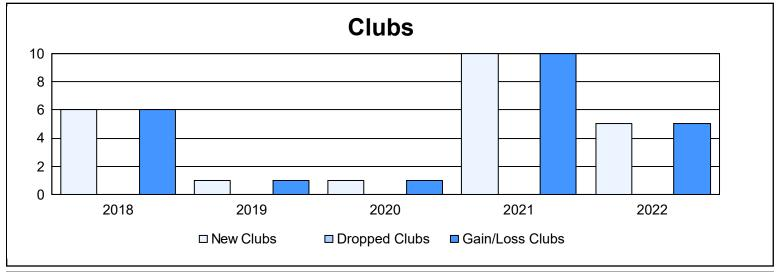
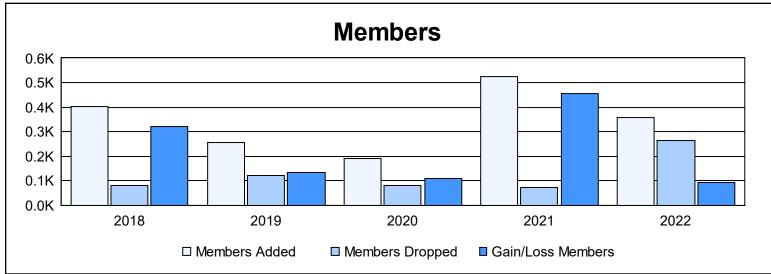
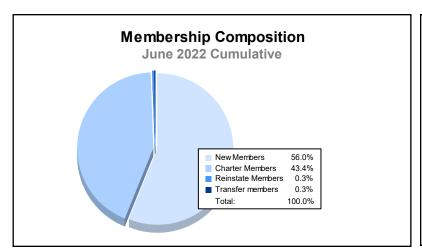
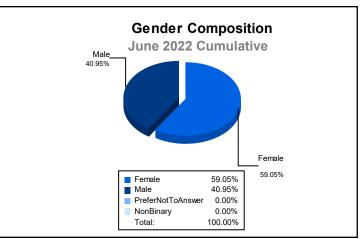
District E 1 As of June 2022 Cumulative

Year	New Clubs	Dropped Clubs	Gain/ Loss Clubs	New Members	Charter Members	Reinstate Members	Transfer Members	Total Member Added	Total Members Dropped	Gain/ Loss Members
2017-2018	6	0	6	227	168	2	7	404	82	322
2018-2019	1	0	1	198	54	0	2	254	122	132
2019-2020	1	0	1	160	24	0	6	190	79	111
2020-2021	10	0	10	239	281	1	4	525	71	454
2021-2022	5	0	5	200	155	1	1	357	265	92
Average	5	0	5	205	136	1	4	346	124	222









MBR0065 Page 2 of 2 8/10/2022 3:04:34PM